The Case of the Shiny Roof UNIVERSITY F ALBERTA **Energy Systems**





The sun is such an important part of life on Earth and we use it in so many ways. Describe three ways we use the energy from the sun:


1.

2.

3.

As the book explains, we can use the energy from the sun to generate electricity using solar panels, like those on Remi's roof. With an adult, go on an adventure to find solar panels in your community. Where were they?

Design your own home that uses the energy from the sun. Draw or describe it below. Consider the things from the book, but also anything else you like.







We learned a lot about solar energy in this book. What are three positives and negatives of solar energy? You may need to do some extra research.

Positive	Negative

As the book explains, we can use the energy from the sun to generate electricity using solar panels, like those on Remi's roof. With an adult, go on an adventure to find solar panels in your community. Where were they?

Design your own home that uses the energy from the sun. Draw or describe it below. Consider the things from the book, but also anything else you like.





You may have seen the solar oven outside Reginald's house. Now it's your turn to build one.

Here are the supplies you'll need:

- A clean pizza box or shoe
- Glue stick

Ruler or stick

- box with a hinged lid •
- Marker

• Black paper

- Scissors
- Tape

- Tinfoil
- Plastic wrap
- Newspaper or fabric
- A pie plate
 - Something to cook s'mores, a hot dog, nachos, toast, cheese
- Oven mitts

Let's get started!

1. On the closed box, draw a rectangle on the lid an inch or two in from the edge, other than the edge at the hinge.

2. Cut the three edges to create a flap. The hole left in the box is the window.

3. Line the inside of the flap with tinfoil, shiny side out, using tape or glue.

4. Open the box and tape down a double layer of plastic wrap on the inside of the window. Tape all around the edges to keep the heat trapped inside.

5. Glue or tape black paper on the bottom of the inside of the box. Black absorbs heat which will help the food cook.

6. Tape crumpled up newspaper or fabric around the inside edges of the box (make sure it still closes). This insulates the box.

7. Put the oven outside in the sun. Place the food on the pie plate in the oven and shut the lid.

8. Tilt the flap so the tinfoil is reflecting sun into the box. The heat will start to build up inside because it can't escape through the plastic wrap or the newspaper you used to insulate. Use a ruler or stick to hold it open.

9. Adjust the flap's angle as needed to keep the sun directed in the oven.

10. Leave the box until the food is cooked. Careful it might be hot! Use oven mitts to remove the food.

11. Check with an adult to make sure the food is ready to eat, then enjoy!

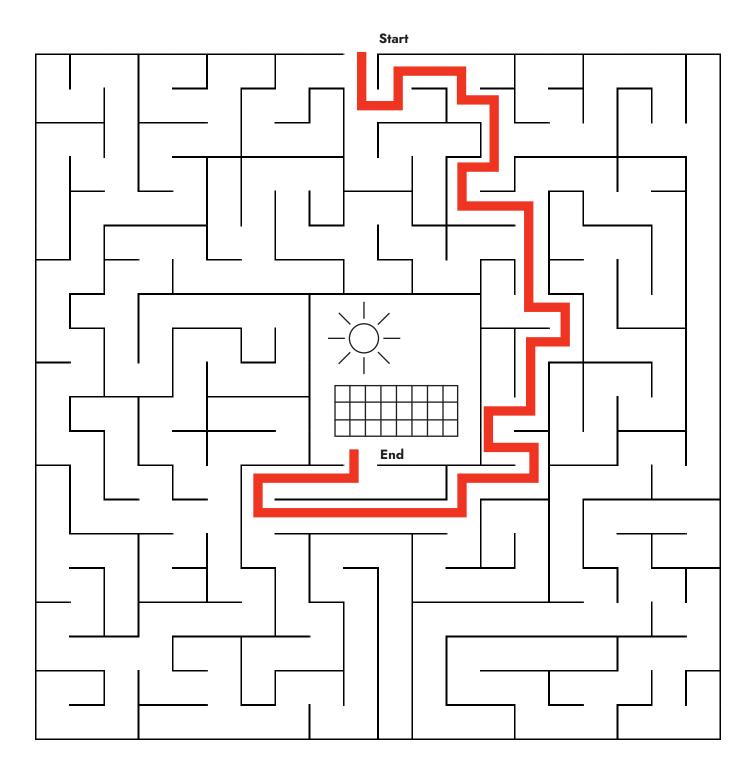







The Case of the Shiny Roof Help Tommy and Remi find the solar panel.



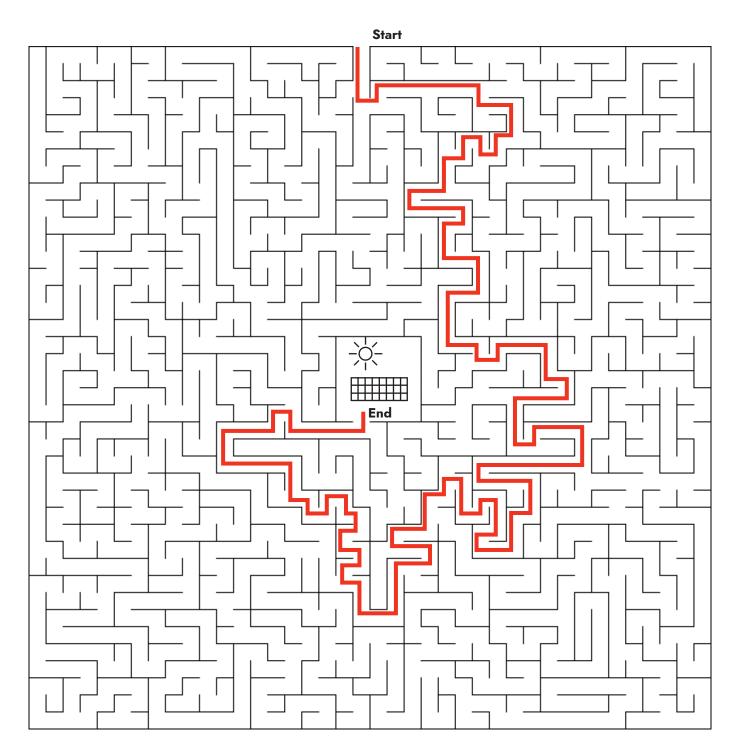







The Case of the Shiny Roof Help Tommy and Remi find the solar panel.









Atoms Climate Energy Heat Light Reginald Remi Roof Tommy Shiny Sol Solar

Wind

UNIVERSITY

OF ALBERTA Energy Systems

The Case of the Shiny Roof



Ε Ε W A В R E R Ν Ε Е Κ Ν L О W D Ν I Α Ρ Т Α F Η R S E N F N L R L Μ L D U D Ο Ε С Т S Ο Ε Ε R Ν Y Ρ Ο E Т Ο D н V Μ W Ρ U R Ε U С Ν U I L Н L D Ε E H Ν W D N R F Ν Κ Н Ο Т O R S D Т U L E W С Α E Ε S Ο W Ε Τ Ε В Н Ρ 0 R W 0 Τ D R L D S S A K F F Н U G D N M R W Q Х I R Ο I Ε Т Ο D Ο D Ο Κ н B W W Α С Ο Н L G С LW U V W Ε U Ε Τ Ρ Ρ R L Ε L Т Ν Ν Н Е Ε Ε Ρ Т Μ N A Κ W Т U Ν Α Ο Н Ν Ν Υ Ο Ε A L W U N В N N S В Y Н С G 0 Y Ο M Ο Т Ν Η R Ε N A С E Ν Ο D Y L L Ρ L Ο Ο С W B E F U Ε S E L M Α Т Ε Α 0 Τ R L Α J G R В D Ο M Η R N L Ρ Ε Α Ν Ε С I Ο S Ε Ο U D R Ρ L R Ο L D G Y Κ Ε R Н G S Ζ R V R Ο Ε Α Η Ρ Н \mathbf{O} Т \mathbf{O} N G D R \mathbf{O} F S W Ρ F W Ρ G M L С Т M Т Q D Ο W W Ο S R Т Α D Ο Ν Т M Α I Y U M Y \bigcirc D W U С N Н Μ R R R Κ L Y Α Τ W Т Н I Ο G Ο F S E S X N O E D U Ν A R Ρ A N Ο L L


Adventure Atoms Climate Colours Electricity Electrons Energy Heat Light Nonrenewable Oven Photons


Radiation Reduce Reginald Remi Renewable Roof Tommy Shiny Sol Solar panels

Sun Wind World




The Energy Adventures of Tommy and Remi Can you find all 15 differences in the 2 pictures?







Can you find all 15 differences in the 2 pictures?







Can you find all of the objects in the campground?

Fossil

Nik

Remi


Solar Oven

Sun Dial

Sunscreen











Sandwich



Solar Panel

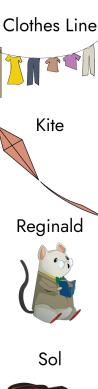


Sunflowers














Sun Glasses



Water Heater







Can you find all of the objects in the campground?

 (\blacket)